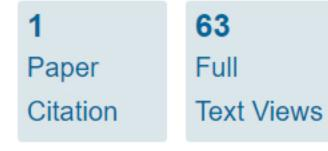


Esther Talahaturuson; Agustinus Bimo Gumelar; Adri Gabriel Sooai; Sueb Sueb; Sup... All Authors



🔞 < 🔘 📂 4	R	<	C		ļ
-----------	---	---	---	--	---

Abstract	Abstract:	D
	The investment industry has recently continued to provide the greatest	U
Document	experience and has grown the number of investors to this day. It also increases	P
Sections	the quantity of traded investment assets because of its varied central and	IE Pu
I. Introduction	decentralized operating processes. Yet another aspect that can't be isolated from	
	the investment process is price volatility and monetary policy. This means that	P

More Like This

Blockchain-Based Event Detection and Trust Verification Using Natural Language Processing and Machine Learning EEE Access Published: 2022

1. Introduction		· · · · · · · · · · · · · · · · · · ·	
	the investment process is price volat	ility and monetary policy. This means that	
II. Research	the present price movement is influenced by every market mood. According to		
Method	this study, a three-month period of tweets from Indonesian citizens was used to		
III. Results And	analyze attitude towards investment patterns in Indonesia. Because of the larg		
Discussion	number of people throughout the world who use Twitter to voice their opinions		
DISCUSSION	investments, Twitter was selected as the primary source for this study. Twint,		
IV. Conclusion	open-source Python library, is used to retrieve tweet data. To process and		
	analyze each tweet's data, TextBlob will be used, which values subjectivity and		
Authors	polarity. There were 92% favorable f	eelings and 42% positive sentiments on	
Figuree	Indonesian tweets after a succession	n of research stages. These results were	
Figures	obtained by the limitation of data pre	processing and data labeling has been	
References	used.		
Citations			
Koyworda	Published in: 2022 International Se	minar on Application for Technology of	
Keywords	Information and Communication (iSe	emantic)	
Metrics			
	Date of Conference: 17-18 Septem	ber INSPEC Accession Number:	
	2022	22185260	
	Date Added to IEEE Xplore: 20	DOI:	
	October 2022	10.1109/iSemantic55962.2022.9920431	
	▶ ISBN Information:	Publisher: IEEE	
		Conference Location: Semarang,	
		Indonesia	

Predicting the Stock Price Using Natural Language Processing and Random Forest Regressor

2022 IEEE International Conference on Data Science and Information System (ICDSIS) Published: 2022

Show More

Publish Open Access with IEEE

Maximize visibility via **IEEE** Xplore

Rapid decisions

IEEE

Rigorous peer-review

Mandate-compliant

IEEE Open Access options:

- ☐ IEEE Access[®]
- Ο multidisciplinary journal
- 20+ Fully Open Access 2
- Topical Journals
- 160 Top-cited 9
- hybrid publications

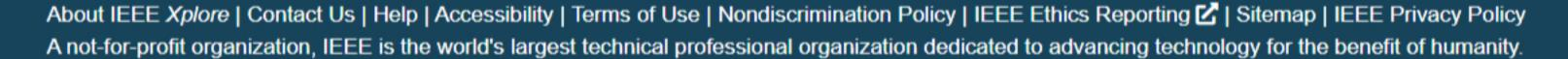
I. Introduction

The behaviour of investors has been the subject of a significant number of studies, and several theories have been developed in an effort to explain the remorse or overreaction that buyers and sellers frequently suffer in relation to monetary matters. When an investor is under a lot of stress, whether that stress Sign in to Continue Reading emotions to take is brought on by exhilarat precedence over their ability to think rationally [1]. During what may seem like a limited period of time for capitalising on euphoric market developments or

Subm	it vour	paper	todav!

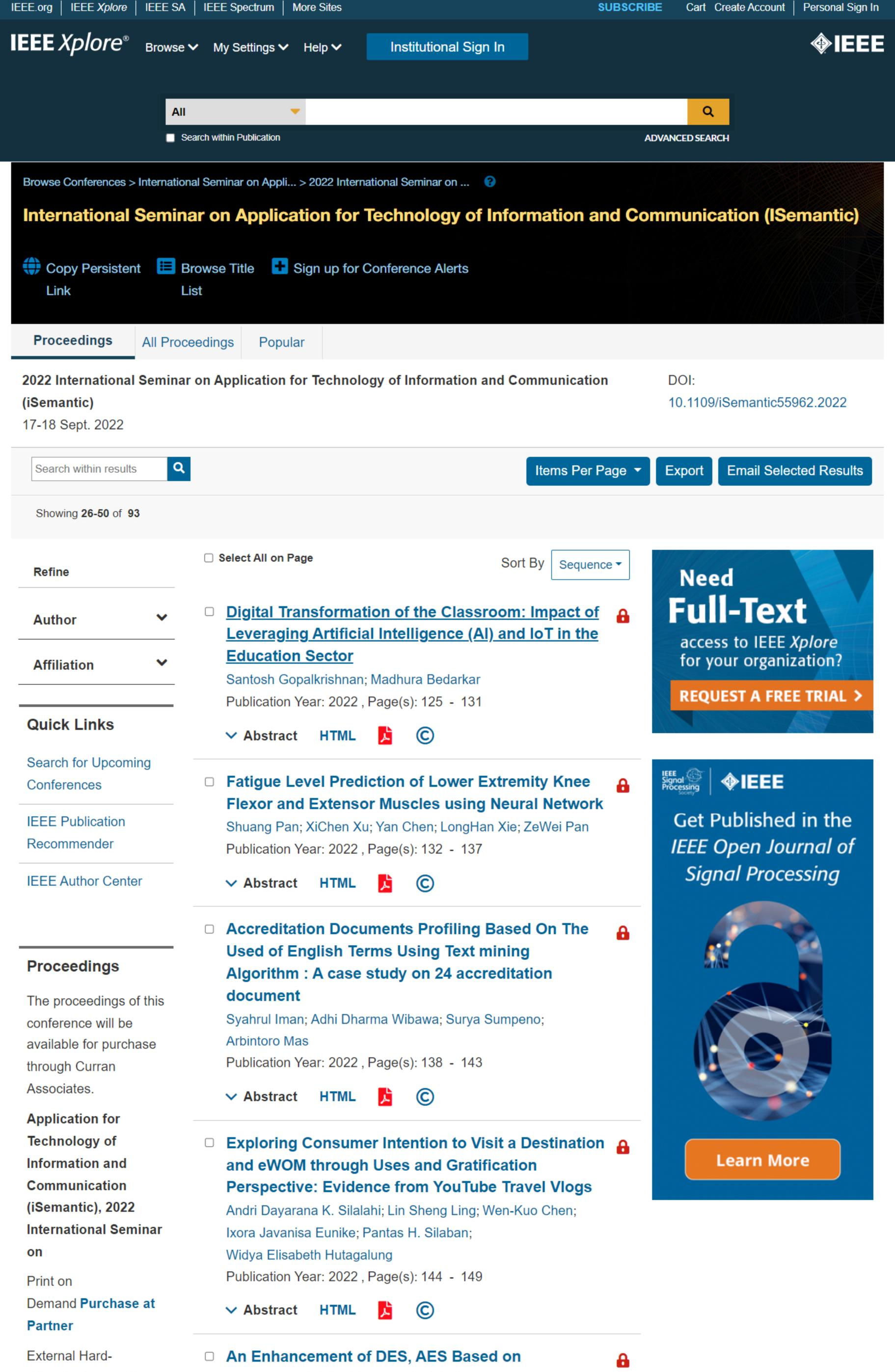
Authors	~
Figures	~
References	~
Citations	~
Keywords	~
Metrics	~

IEEE Personal Account	Purchase Details	Profile Information	Need Help?	Follow
CHANGE USERNAME/PASSWORD	PAYMENT OPTIONS VIEW PURCHASED	COMMUNICATIONS PREFERENCES	US & CANADA: +1 800 678 4333	f in 🎔
	DOCUMENTS	PROFESSION AND EDUCATION	WORLDWIDE: +1 732 981 0060	
		TECHNICAL INTERESTS	CONTACT & SUPPORT	



© Copyright 2023 IEEE - All rights reserved.

Feedback



rive Purchase at	Imperceptibility Along With LSB	
artner	Christy Atika Sari; Danang Wahyu Utomo; Wellia Shinta Sari; Deuret Sineger, Mehamod Debeir	
	Daurat Sinaga; Mohamed Doheir Publication Year: 2022 , Page(s): 150 - 155	
	\sim Abstract HTML \mathbf{k}	
	WhatsApp Profile Photo Investigation in Relation with Personality Traits Prediction	a
	Mukhlish Fuadi; Adhi Dharma Wibawa	
	Publication Year: 2022, Page(s): 156 - 160	
	🗸 Abstract HTML 🗾 🔘	
	Gaming Activities During the Covid-19 Pandemic Era: A Systematic Literature Review	8
	Hendra Dinata; Erma Suryani; Jerry Dwi Trijoyo Purnomo	
	Publication Year: 2022, Page(s): 161 - 166	
	🗸 Abstract HTML 🗾 🔘	
	STARS: Websocket Design and Implementation	8
	Penidas Fiodinggo Tanaem; Augie David Manuputty;	
	Agustinus Fritz Wijaya Publication Year: 2022 , Page(s): 167 - 171	
	✓ Abstract HTML 📩 ⓒ	
	IT Service Desk Model Literature Review: Benefits and Challenges	a
	Ardhi Dwi Firmansyah; Apol Pribadi Subriadi	
	Publication Year: 2022, Page(s): 172 - 177	
	🗸 Abstract HTML 🗾 🔘	
	Systematic Literature Review on Solving	a
	Personalization Problem in Digital Marketing using Machine Learning and Its Impact	
	Aryo Bhaskaraputra; Febriana Sutojo; Adji Nouvaldi Ramadhan;	
	Alexander Agung Santoso Gunawan; Anderies	
	Publication Year: 2022, Page(s): 178 - 182	
	🗸 Abstract HTML 🗾 🔘	
	Literature Review of OpenAl Five's Mechanisms in	8
	Dota 2's Bot Player	_
	Edbert Felix Fangasadha; Steffi Soeroredjo; Anderies;	
	Alexander Agung Santoso Gunawan Publication Year: 2022 , Page(s): 183 - 190	
	✓ Abstract HTML	
	Adoption of RPA and AI to Enhance the Productivity of Employees and Overall Efficiency	8
	of Indian Private Banks: An Inquiry	
	Megha Jaiwani; Santosh Gopalkrishnan	
	Publication Year: 2022 , Page(s): 191 - 197 Cited by: Papers (1)	
	Cited by: Papers (1)	
	🗸 Abstract HTML 🗾 🔘	
	Early Detection for Determinants of Risky Behavior	8
	in Cervical Cancer Cases through the C4.5	
	Algorithm in Indonesia	

Adinda Cipta Dewi; Guruh Fajar Shidik Publication Year: 2022, Page(s): 198 - 203 C ✓ Abstract HTML ዾ **Deep Learning Model In Road Surface Condition** 8 Monitoring Robet Robet; Zainal Arifin Hasibuan; Mochammad Arief Soeleman; Purwanto Purwanto; Pulung Nurtantio Andono; Pujiono Pujiono Publication Year: 2022, Page(s): 204 - 209 Cited by: Papers (1) ዾ C ✓ Abstract HTML Time-based Performance Improvement for Early 8 **Detection of Conflict Potentials at the Central Java Regional Police Department** Ardiawan Bagus Harisa; Rahmat Trinanda; Oki Candra; Hanny Haryanto; Indra Gamayanto; Budi Agus Setiawan Publication Year: 2022, Page(s): 210 - 216 \bigcirc ✓ Abstract HTML ዾ Knn Algorithm For Foodstuff Classification Using 8 Hsv Color Space And Feature Extraction Anggun Pambudi; Muhammad A Rofiq; M. Anwar Sadat; M. Arief Soeleman; Ricardus Anggi P Publication Year: 2022, Page(s): 217 - 225 ✓ Abstract HTML ዾ \bigcirc An insight into power system resilience and its \Box 8 confounding traits Kehkashan Fatima; Hussain Shareef; Abdullah Akram Bajwa Publication Year: 2022, Page(s): 226 - 231 HTML \bigcirc ✓ Abstract ٨ **Development of a Virtual Reality System Based** 8 **Cycling Training for Health Promotion of** Individuals Post-Stroke I Putu Dody Lesmana; Beni Widiawan; Arinda Lironika Suryana Publication Year: 2022, Page(s): 232 - 237 ✓ Abstract HTML (C) لم The Transition of Independent Bookselling to 8 Digital Space: A Case Study of Transit Bookstore's Instagram Paramita Ayuningtyas; Listya Ayu Saraswati Publication Year: 2022, Page(s): 238 - 243 ✓ Abstract HTML **(C)** بر Exploring Indonesian Netizen's Emotional Behavior \Box **Through Investment Sentiment Analysis Using** TextBlob-NLTK (Natural Language Toolkit) Esther Talahaturuson; Agustinus Bimo Gumelar; Adri Gabriel Sooai; Sueb Sueb; Suprihatien Suprihatien; Hikmah Ali Altway; Chatarini Septi Ngudi Lestari; Perwi Darmajanti; Urip Zaenal Fanani; Tuty Hariyanti; Sengguruh Nilowardono; Sulistiyani Sulistiyani Publication Vear: 2022 Deco(a): 244 240

Cited by: Papers (1)	
🗸 Abstract HTML 🗾 🔘	
Factors Influencing Government Employees To Adopt E-Government Innovation: Systematic Literature Review Yauma Miftah Puja Nugraha; Tony Dwi Susanto	8
 Publication Year: 2022 , Page(s): 249 - 256 Abstract HTML 	
Residential Property Price Prediction Using Machine Learning: MakanSETUYash Panchal; Manan Mer; Abhiroop Ghosh Publication Year: 2022 , Page(s): 257 - 262✓ AbstractHTMLC	8
Prediction of Nutritional Requirements for Children's Growth and Adolescents using Machine LearningAgus Hermanto; Agustinus Bimo Gumelar; Evelyn Ongkodjojo;Wilson Christianto Khudrati; Andre Young;Maria Magdalena Ano Djoka; Alvin Julian;Dewa Ayu Liona Dewi; Paul L TahalelePublication Year: 2022 , Page(s): 263 - 267➤ Abstract HTMLLow </td <td>•</td>	•
Comparative Study on Image Filtering For Herbal Plant Identification Using Xception Based Convolutional Neural Network Amiel Joseph M. Lozada; Nigel L. Monsanto; Glenn B. Pepito Publication Year: 2022 , Page(s): 268 - 272 V Abstract HTML	•
Spatio-Temporal Analysis Coastal Areas for Detection Mangrove Greenery Using Combined Mangrove Recognition IndexFidiatus Sakinah; Indra Ranggadara; Inna Sabily Karima; Suhendra SuhendraPublication Year: 2022, Page(s): 273 - 277	•



IEEE Personal Account

USERNAME/PASSWORD

CHANGE

Purchase Details

PAYMENT OPTIONS VIEW PURCHASED DOCUMENTS **Profile Information**

COMMUNICATIONS PREFERENCES PROFESSION AND EDUCATION TECHNICAL INTERESTS

Need Help?

US & CANADA: +1 800 678 4333 WORLDWIDE: +1 732 981 0060 CONTACT & SUPPORT

About IEEE *Xplore* | Contact Us | Help | Accessibility | Terms of Use | Nondiscrimination Policy | IEEE Ethics Reporting 🗹 | Sitemap | IEEE Privacy Policy A not-for-profit organization, IEEE is the world's largest technical professional organization dedicated to advancing technology for the benefit of humanity.

Follow

f in 🎔

Exploring Indonesian Netizen's Emotional Behavior Through Investment Sentiment Analysis Using TextBlob-NLTK (Natural Language Toolkit)

Esther Talahaturuson Fakultas Ilmu Komputer Universitas Narotama Surabaya, Indonesia estheryola99@gmail.com Agustinus Bimo Gumelar Dept. of Electrical Engineering, The Faculty of Intelligent Electrical and Informatics Technology (F-ELECTICS), Institut Teknologi Sepuluh Nopember Surabaya, Indonesia bimogumelar@ieee.org

Sueb Fakultas Bahasa dan Sains Universitas Wijaya Kusuma Surabaya Surabaya, Indonesia suebhadi fbs@uwks.ac.id

Chatarini Septi Ngudi Lestari Dept of. English Literature School of Foreign Language and Literature (STIBA) Satya Widya Surabaya Surabaya Surabaya, Indonesia chatarinisnl@gmail.com

Tuty Hariyanti Indonesia Naval Academy Surabaya, Indonesia tutyhariyanti1978@gmail.com Suprihatien Fakultas Bahasa dan Sains Universitas Wijaya Kusuma Surabaya Surabaya, Indonesia titien.suprihatien fbs@uwks.ac.id

Perwi Darmajanti Shipbuilding Institute Of Polytechnic Surabaya (PPNS) Surabaya, Indonesia perwi@ppns.ac.id

Sengguruh Nilowardono Dept of Management Fakultas Ekonomi dan Bisnis Universitas Narotama Surabaya, Indonesia sengguruh@narotama.ac.id Adri Gabriel Sooai Dept. of Computer Science, University Centre of Excellence in Artificial Intelligence for Tourism & Agriculture, Universitas Katolik Widya Mandira. Kupang NTT, Indonesia adrigabriel@unwira.ac.id

> Hikmah Ali Altway STIE AMM Mataram Mataram NTB, Indonesia hikmah@stieamm.ac.id

Urip Zaenal Fanani Dept of. Japanese Language And Literature Faculty of Languages State University of Surabaya Surabaya, Indonesia zaenalfanani@unesa.ac.id

Sulistiyani Dept of. English Education STKIP Bina Insan Mandiri Surabaya Indonesia sulistiyani@stkipbim.ac.id

Abstract— The investment industry has recently continued to provide the greatest experience and has grown the number of investors to this day. It also increases the quantity of traded investment assets because of its varied central and decentralized operating processes. Yet another aspect that can't be isolated from the investment process is price volatility and monetary policy. This means that the present price movement is influenced by every market mood. According to this study, a three-month period of tweets from Indonesian citizens was used to analyze attitude towards investment patterns in Indonesia. Because of the large number of people throughout the world who use Twitter to voice their opinions on investments, Twitter was selected as the primary source for this study. Twint, an open-source Python library, is used to retrieve tweet data. To process and analyze each tweet's data, TextBlob will be used, which values subjectivity and polarity. There were 92% favorable feelings and 42% positive sentiments on Indonesian tweets after a succession of research stages. These results were obtained by the limitation of data preprocessing and data labeling has been used.

Keywords— Netizen's Emotional Behavior; Sentiment Analysis; Investment; TextBlob; NLTK

I. INTRODUCTION

The behaviour of investors has been the subject of a significant number of studies, and several theories have been

developed in an effort to explain the remorse or overreaction that buyers and sellers frequently suffer in relation to monetary matters. When an investor is under a lot of stress, whether that stress is brought on by exhilaration or terror, it is possible for their emotions to take precedence over their ability to think rationally [1]. During what may seem like a limited period of time for capitalising on euphoric market developments or frightening market developments, it is crucial to take a sensible and realistic attitude to investing.

Financial independence can be achieved by direct and indirect investment in the stock market and other financial instruments [2][3]. From the same perspective, investment is one of the methods needed by Indonesia to improve the welfare of its people. Until now, there were many investment instruments and products that could be chosen by individuals or business entities to invest some of their funds [4][3]. In recent years, financial products have emerged as one of the most preferred vehicles for the people of Indonesia to use for the purpose of investing. This is illustrated by the rise in the number of Single Investor Identification (SID) cards, which has continued to see an annual increase of over 50 percentage points on average [5][3]. On the other hand, according to information provided by the Financial Services Authority or Otoritas Jasa Keuangan (OJK) Indonesia, there are already 143 Peer-to-Peer Landing Fintech platforms in Indonesia, in addition to 14 illegal investment enterprises that are thriving

[6]. When it comes to picking investing strategies and making judgments, one of the benefits that technology now offers to investors is the ability to make use of it. Because of its growing popularity and the fact that it makes it simpler for users to spread information, social media can be a useful tool for determining the benefits and drawbacks of an outstanding investment dilemma [7][8]. In social media sentiment analysis, consumers' opinions on a product, service, or brand are considered. Sentiment analysis of social media user comments helps effectively understand netizen psychology and decrease the threats posed by online public opinion[9]. According to information provided by the Ministry of Communication and Information of the Republic of Indonesia, there are approximately 19 million people living in the Republic of Indonesia who use Twitter as a platform to express a variety of opinions, including those that are positive, neutral, or negative [10].

Sentiment Analysis has been recognised as a valuable technique for assisting psychological evaluations and predicting mental health disorders, as well as the varied nature of valence expression, particularly with regard to emotion, thought, affect, decision, and decisiveness[11]. In addition to body language and facial expressions, human language is a means of expressing emotions. Whether symbolic or auditory representations of semantically significant and syntactically arranged units of a phrase or sentence are conveyed through it remains to be seen[12]. Though they are two independent systems, language and emotion are connected and influence one another's performance. Both aid in the exchange of information between individuals. Although facial emotions are more culture-specific than words such as ecstasy and astonishment, they may convey the objective message more effectively. Fridlund claims that Paul Ekman's universal facial expressions do not adequately explain cultural variances or aberrations in diverse social circumstances[13].

Previous research on analysing the public's perspective on investment applications was carried out by Amalida and Nuryana [10]. This study makes use of the data found on Twitter under the heading "Investment Application," which is then analysed using the Lexicon-Based and Naive Bayes Classifier methods. To provide a comparative value between the two approaches that were employed is the end goal of the research that is being done [10]. Since sentiment analysis is one of trend issue in the field of natural language processing (NLP), there are various models available to detect tha state of sentiment within a text, paragraph, or entire document [14]. It shows the impact of social media such as Twitter to understand user tweets and their behavior [15]. In this study, an exploration of the data on Twitter was carried out to find out and process every public opinion in regards to investment goods and instruments in Indonesia. This exploration was based on earlier research that was carried out. Negative information regarding publicly traded firms should be disclosed in the media for three reasons: to help promote a healthy market environment, to protect small and mediumsized investors' interests; and to motivate publicly traded companies to improve and flourish. Using the hashtag (#) on social media [16], various forms of digital activism have evolved in cyberspace. A hashtag (#) is a way for social media users to express their opinion on a specific topic during a specific event, such as on Twitter.

This paper is composed of the following sections: The first section discusses the backdrop of the challenges related with investment in Indonesia; the second section describes the methods utilised in this research; the third section contains the results gained from each stage of the methodology; and the fourth section concludes the study.

II. RESEARCH METHOD

Each process that will be applied in this research is illustrated through the flow chart in Figure 1 and is explained in detail in each sub-chapter of this section.

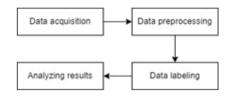


Fig. 1. Research Method

A. Data acquisition

The primary source of the data that is being managed for this research comes from tweets written in Indonesian that contain the word "invest." A technique called "scraping," which is a method for automatically extracting information from a website, is used to obtain each tweet. Scraping is a sort of data mining [17]. The process of web scraping enables us to collect data from a variety of websites directly onto our local system from the internet. It gathers information from a variety of internet portals by utilising Hypertext Transfer Protocols, and then processes this information in accordance with our specifications. This is utilised by many businesses in the process of data harvesting as well as the production of search engine bots. The Twitter Intelligence Tool, known as Twint, is an open-source Python library that was developed specifically to address issues that might arise while scraping data from Twitter. This library is what is used to implement the scraping process. The scraping tool that was used for this research was chosen after taking into account the number and period of tweet data that is not limited by Twint. As a result, it is possible to have tweet data that varies over a significant amount of time. This was one of the deciding factors in the scraping tool's selection. [18].

B. Data preprocessing

Data preprocessing is one of the crucial steps in analyzing sentiment, it will help to understand each tweet which is known as unstructured data in a better way to obtain a more optimal data format. Text preprocessing is the process of combining multiple word forms into one. Preprocessing's primary objective is to extract essential document characteristics from the obtained data set in order to improve the significance between phrases and documents and between words and classes[19]. Viewpoint mining features are the words, terms, or phrases that clearly reflect the opinion in a favourable or bad light. Thus, their influence on the text's direction is more significant than that of any other words within the same text [20]. At this stage, tweet data cleaning is carried out in several stages, including:

- *Cleaning*: to take off the extra spaces and punctuation, as well as any characters that aren't required
- *Case folding*: to change all sentences to no capital letters.

Before the data could be included in the model, contractions had to be expanded, links, hashtags, capitalization, and punctuation had to be removed. Negatives had to be addressed. A dictionary of negations had to be created so that negated terms could be handled efficiently. Whitespace and hyperlinks had to be eliminated. In order to make the model more robust, stop words other than the normal NLTK stop words were eliminated. The terms "investment" and "Indonesia" appeared prominently in the word clouds, as did the days of the week and their acronyms, as well as the names of the months. Following this step, the tweets were tokenized and PorterStemmer was used to extract the tweet's content.

C. Data labeling

After the data have been processed through the preprocessing stage, the labelling stage is carried out to analyse each and every sentiment that is contained in each tweet. This is done in an automated fashion with the help of TextBlob [21], which is a Python package that offers a straightforward Application Programming Interface (API) for gaining access to Natural Language Processing (NLP) operations [22]. TextBlob plays a part in this scenario by supplying the polarity and subjectivity values, which will be used as the fundamental values for assessing sentiment [23]. It would be very simplistic to infer that a negative sentiment score signifies depression for a binary classification model or a binary labelling system. Sentiment scores on their own do does not indicate depression, and it would also be incorrect to conclude that a negative score denotes depression.

III. RESULTS AND DISCUSSION

A. Scraping Tweet Data

There are many libraries available, such as Twint, that have the ability to automate the process of web scraping. All of these libraries make use of a variety of application programming interfaces (APIs), allowing us to scrape data and save it locally in a data frame. Twint is a python tool that is open-source and used for scraping Twitter. This means that we can use Twint to extract data from Twitter even when we are not using the Twitter API. Twint provides a number of features that set it apart from other Twitter scraping APIs and make it more helpful than those APIs. It is possible to scrape tweets by using several parameters with the help of Twint. These parameters include hashtags, usernames, subjects, and more. It is even able to glean information like email addresses and phone numbers from the tweets themselves.

import twint
<pre>#Configure c = twint.Config() c.Search = "investasi" c.Lang = "id" c.Since = "2022-01-01" c.Until = "2022-04-30" c.Output = "./invest-id.csv"</pre>
c.Store_csv = True
#Run twint.Run.Search(c)

The procedure for retrieving the data is carried out on May 1,

2022 within the time span beginning on January 1, 2022 and ending on April 30, 2022. There is no requirement for establishing a connection to a specific Twitter account in order to configure Twint. The procedure of installation just needs to be carried out in the same way as the process of installing Python libraries in general. We involved in this investigation opted to perform the scraping process is carried out by running the code as shown in Table I.

The scraping process's output will be saved in CSV format in the directory specified in the "c.Output" section. At this stage, a total of 143,079 tweets were gathered, as shown in Table II as a sample of twitter data that will be managed in the next step.

@adnanunique yep, properti sebagai instrumen investasi is wrong tapi ya itu yang paling aman, selama gak dilarang ya gas2 aja
Sales Investasi Cari Kesehatan Disingkat menjadi SICK
Yeayyy, gaji pertama as social media strategist!!! Investasi leher keatas gaakan pernah rugi!! https://t.co/7qo2SvN47y
Mencoba menjalani hidup dengan idealis, konsisten itu super sulit. Apalagi lihat manusia lain yg labil mirip bunglon, lebih sejahtera, lebih nanjak karirnya. Ya gpp, anggep aja investasi jangka panjang. Walaupun sering dilabeli oleh yg labil. Munafik emang, tapi itulah kehidupan. Orang-orang pintar juga banyak yang ketipu soal bisnis dan investasi lho https://t.co/nLKX7GdeBf

B. Data preprocessing

To prepare the data for classification, preprocessing is necessary. HTML elements, scripts, and ads are common in online writings, which are often riddled with noise and clutter. In addition, many of the text's words have little bearing on the overall direction of the tweet. As a result, following the initial stage of preprocessing, the categorization process is aided by using similar word forms. This stage is implemented in Python by combining each cleaning procedure into a single function in accordance with Python standards. Table III depicts the code in detail.

TABLE III. CLEANING AND CASE FOLDING PROCESS

def cleanTxt(text):
#removing @mentions
text = re.sub('@[A-Za-z0-9]+', ", text)
#removing '#' hash tag
text = re.sub('#', ", text)
#lowercases all words
text = text.lower()
#removes all symbols
$text = re.sub(r'[^w]', '', text)$
#removing RT
$text = re.sub('RT[\s]+', ", text)$
#removing hyperlink
text = re.sub('https?:V/S+', ", text)
#removing tab, new line, ans back slice
<pre>text = text.replace('\\t'," ").replace('\\n'," ").replace('\\u',"</pre>
").replace('\\',"")
#removing non ASCII (emoticon, chinese word, .etc)
text = text.encode('ascii', 'replace').decode('ascii')
return text
df['tweet'] = df['tweet'].apply(cleanTxt)

We have done some basic cleaning of tweet that is denoising, because some of the symbols and words have no impact on the orientation of the text. All the characters that aren't required such as non-ASCII characters, mention symbol, hashtag symbol, any link, and additional white spaces are removed from tweet. While case folding converts all characters to lowercase, it is used to create the same letterform in the dataset. The data produced after running the code in Table III has been cleaned and case folded, as shown in Table IV.

TABLE IV. SAMPLE OF DATA THAT HAS BEEN THROUGH PREPROCESSING

yep properti sebagai instrumen investasi is wrong tapi ya itu yang paling aman selama gak dilarang ya gas2 aja

sales investasi cari kesehatan disingkat menjadi sick

yeayyy gaji pertama as social media strategist investasi leher keatas gaakan pernah rugi https t co 7qo2svn47y

mencoba menjalani hidup dengan idealis konsisten itu super sulit apalagi lihat manusia lain yg labil mirip bunglon lebih sejahtera lebih nanjak karirnya ya gpp anggep aja investasi jangka panjang walaupun sering dilabeli oleh yg labil munafik emang tapi itulah kehidupan orang orang pintar juga banyak yang ketipu soal bisnis dan investasi lho https t co nlkx7gdebf

C. Subjectivity and Polarity labeling

Subjectivity represent the objectivity of a text provided, it relates to how much a person is personally interested in an issue. When presented as a personal experience, an opinion can have a high degree of subjectivity, whereas a low degree may represent someone else's viewpoint on something else. On the other hand, polarity reflects the probability a certain text has been classified as subjective, it relates to the strength of an opinion, which can be positive or negative. Sentiments can also have various levels of polarity depending on type of communication. This task is carried out using TextBlob's features. TextBlob performs sentence-level analysis, it will return two parameters called polarity and subjectivity as arranged in Table V.

TABLE V. APPLICATION OF TEXTBLOB

def getSubjectivity(text): return TextBlob(text).sentiment.subjectivity
def getPolarity(text): return TextBlob(text).sentiment.polarity
df['Subjectivity'] = df['tweet'].apply(getSubjectivity) df['Polarity'] = df['tweet'].apply(getPolarity)

The polarity score goes from -1 to 1, while subjectivity ranges from 0 to 1, with 0 being the most objective and 1 being the most subjective. Polarity values will determine the positive, negative, or neutral sentiment for the given tweet. The details of the polarity values are shown in Table VI.

TABLE VI.	RANGE VALUE OF POLARITY
	Identice theore of I defined i

Polarity Value	Sentiment
(0) - (1)	Positive
0	Neutral
(-1) – (0)	Negative

The underlying programming logic for sentiment tagging is subject to this value limitation. Table VII shows the code in action, and Table VIII shows some instances of tweets that have been processed this way.

ΓABLE VII.	TWEET LABELING PROCESS
ΓABLE VII.	TWEET LABELING PROCESS

		_
def getAnalysis(score):		
if score < 0 :		
return 'Negative'		
elif score $== 0$:		
return 'Neutral'		
else:		
return 'Positive'		

df['Analysis'] = df['Polarity'].apply(getAnalysis)

TABLE VIII. EXAMPLES OF DATA THAT HAVE BEEN LABELED

Tweet	Subjectivity	Polarity	Sentiment
yep properti sebagai instrumen investasi is wrong tapi ya itu yang paling aman selama gak dilarang ya gas2 aja	0.9	-0.5	Negative
sales investasi cari kesehatan disingkat menjadi sick	0.857143	-0.71429	Negative
yeayyy gaji pertama as social media strategist investasi leher keatas gaakan pernah rugi https t co 7qo2svn47y	0.066667	0.033333	Positive
mencoba menjalani hidup dengan idealis konsisten itu super sulit apalagi lihat manusia lain yg labil mirip bunglon lebih sejahtera lebih nanjak karirnya ya gpp anggep aja investasi jangka panjang walaupun sering dilabeli oleh yg labil munafik emang tapi itulah kehidupan	0.066667	0.033333	Positive
orang orang pintar juga banyak yang ketipu soal bisnis dan investasi lho https t co nlkx7gdebf	0	0	Neutral

D. Analyzing results

Based on the findings of the research presented in this paper, the following are some investment recommendations: Because the unfavourable news events that were analysed in this research are just a tiny portion of the influencing variables of investment fluctuation and because they cannot reflect the entire scenario, the suggestions that were offered in this paper were only meant to serve as a reference. The way emotions are expressed in a language varies from culture to culture. People in the eastern country use more emotionally charged terms than those in the western country. Emotions can be expressed in both verbal and nonverbal ways, but verbal communication is easier to understand than nonverbal communication. Language enhances human intellect and speeds up problem-solving and decision-making by allowing us to express ourselves.

TABLE IX. FINAL RESULT OF PROCESSED DATA

Month	Total Tweet			
wionth	Positive	Negative	Neutral	
January	1784	655	29408	
February	1987	823	29473	
March	2057	1024	33511	
April	3158	1196	38003	

IV. CONCLUSION

An automated web scraping technique was utilised to compile 143,079 tweets representing public sentiment regarding the investment. After using the text processing library, there were a total of 130,395 opinions that were either favourable or negative, with 8986 opinions having a positive sentiment and 3698 opinions having a negative feeling. When taken into further consideration, negative sentiment witnessed a continuous growth of around 25 percent in both February and March, while positive sentiment experienced a significant spike of 53 percent in April.

Netizens are paying more attention to online news and public opinion because of the fast expansion of online media. Every netizen is both a consumer of online media and a developer and disseminator of that media as well. Internet users are more likely to be exposed to conflicting, irritating and ambiguous negative information in an increasingly diverse media environment because of the increased timeliness and convenience of the mobile Internet and the increased attention given to negative news on the Internet, according to an analysis of public psychological factors. This can be one of the things that people look at to symbolise how they feel about the growing importance of investing. supported by a monthly growth in either negative or positive sentiment, which indicates that a growing number of individuals are thinking about this investment and having an opinion about it. In later research, it may be able to implement a greater variety of approaches at the pre-processing techniques and feature selection process.

REFERENCES

- T. K. Purnamaningrum, "Investor Sentiment and Stock Price Movement Property Sector in Indonesia Stock Exchange," *Proc. Int. Conf. Manag. Accounting, Econ.*, vol. 151, pp. 366–368, 2020, doi: 10.2991/aebmr.k.200915.083.
- J. Manajemen, V. Nomor, J. Desember, and M. Berinvestasi, "Value," vol. 15, pp. 60–73, 2020.
- [3] U. Safryani, A. Aziz, and N. Triwahyuningtyas, "Analisis Literasi Keuangan, Perilaku Keuangan, Dan Pendapatan Terhadap Keputusan Investasi," *J. Ilm. Akunt. Kesatuan*, vol. 8, no. 3, pp. 319–332, 2020, doi: 10.37641/jiakes.v8i3.384.
- [4] F. Firdhausa and R. Apriani, "Pengaruh Platform Media Sosial Terhadap Minat Generasi Milenial Dalam Berinvestasi di Pasar Modal," J. Supremasi Huk., vol. 17, pp. 96–103, 2021.
- [5] M. H. Purnomo and C. A. Kartika, "Dampak Pandemi Covid-19 terhadap Pasar Saham di PT Bursa Efek Indonesia (BEI)," J. Kaji. Ekon. dan Bisnis Islam, vol. 5, no. 2, pp. 245–253, 2022.
- [6] M. Finthariasari, E. Febriansyah, and K. Pramadeka, "Pemberdayaan Masyarakat Desa Pelangkian Melalui Edukasi Dan Literasi Keuangan Pasar Modal Menuju Masyarakat Cerdas Berinvestasi," *J. Pengabdi. Masy. Bumi Raflesia*, vol. 3, no. 1, 2020, doi: 10.36085/jpmbr.v3i1.763.
- [7] E. A. Sukma, A. N. Hidayanto, A. I. Pandesenda, A. N. Yahya, P. Widharto, and U. Rahardja, "Sentiment Analysis of the New Indonesian Government Policy (Omnibus Law) on Social Media Twitter," *Proc. 2nd Int. Conf. Informatics, Multimedia, Cyber, Inf. Syst. ICIMCIS 2020*, no. July 2017, pp. 153–158, 2020, doi: 10.1109/ICIMCIS51567.2020.9354287.

- [8] Y. Ruan, A. Durresi, and L. Alfantoukh, "Using Twitter trust network for stock market analysis," *Knowledge-Based Syst.*, vol. 145, pp. 207– 218, 2018, doi: 10.1016/j.knosys.2018.01.016.
- [9] X. Jiang, C. Song, Y. Xu, Y. Li, and Y. Peng, "Research on sentiment classification for netizens based on the BERT-BiLSTM-TextCNN model," *PeerJ Comput. Sci.*, vol. 8, p. e1005, 2022, doi: 10.7717/peerj-cs.1005.
- [10] F. Amaliah and I. K. D. Nuryana, "Perbandingan Akurasi Metode Lexicon Based Dan Naive Bayes Classifier Pada Analisis Sentimen Pendapat Masyarakat Terhadap Aplikasi Investasi Pada Media Twitter," J. Informatics Comput. Sci., vol. 03, no. 03, pp. 384–393, 2022.
- [11] S. Saraff, R. Taraban, R. Rishipal, R. Biswal, S. Kedas, and S. Gupta, "Application of Sentiment Analysis in Understanding Human Emotions and Behaviour," *EAI Endorsed Trans. Smart Cities*, vol. 5, no. 13, p. 166547, 2018, doi: 10.4108/eai.6-10-2020.166547.
- [12] M. Bamberg, "Language, Concept and Emotion," *Lang. Sci.*, vol. 19, no. 4, pp. 309–340, 1997.
- [13] A. J. Fridlund, "The new ethology of human facial expressions," *Psychol. Facial Expr.*, no. May, pp. 103–130, 2010, doi: 10.1017/cbo9780511659911.007.
- [14] K. H. Manguri, R. N. Ramadhan, and P. R. Mohammed Amin, "Twitter Sentiment Analysis on Worldwide COVID-19 Outbreaks," *Kurdistan J. Appl. Res.*, pp. 54–65, 2020, doi: 10.24017/covid.8.
- [15] V. Bonta, N. Kumaresh, and N. Janardhan, "A Comprehensive Study on Lexicon Based Approaches for Sentiment Analysis," *Asian J. Comput. Sci. Technol.*, vol. 8, pp. 1–6, 2019, doi: 10.51983/ajcst-2019.8.s2.2037.
- [16] A. B. G. A. Y. Indar Sugiarto, "Social Network Analysis of Citizen Initiated Vaccination Campaigns on Twitter," in *International Conference on Community Empowerment and Engagement (ICCEE* 2021), 2022, no. ICCEE 2021, pp. 122–132, doi: 10.1108/S2043-905920210000015014.
- [17] A. Hernandez-Suarez, G. Sánchez-Pérez, K. Toscano-Medina, V. Martínez-Hernández, V. Sanchez, and H. Meana, "A Web Scraping Methodology for Bypassing Twitter API Restrictions," *ArXiv J.*, vol. abs/1803.0, 2018.
- [18] V. Santoni and S. Rufat, "How fast is fast enough? Twitter usability during emergencies," *Geoforum J.*, vol. 124, no. May 2018, pp. 20– 35, 2021, doi: 10.1016/j.geoforum.2021.05.007.
- [19] W. A. Prabowo and F. Azizah, "RESTI journal," no. 10, pp. 11–12, 2021.
- [20] E. Haddi, X. Liu, and Y. Shi, "The role of text pre-processing in sentiment analysis," *Proceedia Comput. Sci.*, vol. 17, pp. 26–32, 2013, doi: 10.1016/j.procs.2013.05.005.
- [21] S. Bird, E. Klein, and E. Loper, *Natural Language Processing with Python.* O'Reilly Media, Inc., 2009.
- [22] D. Hazarika, G. Konwar, S. Deb, and D. J. Bora, "Sentiment Analysis on Twitter by Using TextBlob for Natural Language Processing," *Proc. Int. Conf. Res. Manag. Technovation 2020*, vol. 24, pp. 63–67, 2020, doi: 10.15439/2020km20.
- [23] S. Ahuja and G. Dubey, "Clustering and sentiment analysis on Twitter data," 2017 2nd Int. Conf. Telecommun. Networks, pp. 1–5, 2017, doi: 10.1109/TEL-NET.2017.8343568.

turnitin 🕖

Digital Receipt

This receipt acknowledges that Turnitin received your paper. Below you will find the receipt information regarding your submission.

The first page of your submissions is displayed below.

Submission author:	Sengguruh Nilowardono, Et Al Esther Talahaturuson, Bimo G
Assignment title:	Journal
Submission title:	Exploring Indonesian Netizen's Emotional Behavior Through
File name:	Artikel_Talahaturuson,_Gumelar,_Sengguruhpdf
File size:	1.02M
Page count:	5
Word count:	4,506
Character count:	24,954
Submission date:	07-May-2023 05:11PM (UTC+0700)
Submission ID:	2086377058

Through myes	tment Se	ntiment	Analysis Using
TextBlob-NL	TK (Natı	ıral Lang	guage Toolkit)
Esther Talahaturason Fahihas Huu Konputor Universitar Narotana Surabya, Indonesia estheryoki99@gmail.com	Aggestions this Gameler Physical Control of Headinger Electrica and Informatic Technology (F-ELCTCOS) Instant Canadage (Special Nycostro- Instantian Control of Special Nycostro- Barry (Special Nycostro) Technology (Special Nycostro) Control (Special Nycostro) Cont		Adri Gabriel Sooai Dept. of Computor Science, University Centre of Excellence in Artificial Intelligence for Tourism & Agricoline, Universitas Katolish Hidya Mandira. Kupang NTF, Indonesia adrigatei @gunwita as.id
Sueb Fakultas Bahara dan Sains Universitas Wijaya Kusuma Surabaya Surahaya, Indonesia suebhadi_fbs@uwks.ac.id			Hikmah Ali Altway STIE AMM Mataram Mataram NTB, Indonesia hikmah@sticamm.ac.id
Chatarini Septi Ngudi Lestari Dept of, English Lüterature School of Foreign Language and Literature (STBA) Sarta Widya Surabaya Surabaya, Indonesia chatarinisni@gmail.com			Urip Zaenal Fanani Dept of. Japanese Language And Literature Faculty of Languages State University of Soraboyu Surabaya, Indonensia zaenalfanani@unesa.ac.id
Tuty Hariyanti Indonesia Navol Acudeny Sumboya, Indonesia tutyhariyanti 1978@gmsil.com			Sulistiyani Dept of English Education STRIP Bina Invan Manderi Surabaya Indonesia sulistiyani@stkipbim.ac.id
Advance—The investment industry has been been approximately approximately approximate system between the system and the system investment approximately appr	rown the number of quantity of traded al and decentralized at car't be isolated variant and the solated vertices movement is ing to this study, a an citizens was used inters in andonesia. roughout the world iters in an adonesian there treat data. The isolated isolated and and the used, the used, There was 1985 is study. Twint, an the user results were exists on andonesian theore results were exists on and data theore is a study of the solated the original data theorem is a study of the solated the solated of the solated of the solated the solated of the solated of the solated of the solated the solated of the solated of the solated of the solated the solated of the solat	that boyers and monetary matters whether that stress possible for their ability to link ar limited period of details to take a so Financial and indirect investme to an original stress method of its peo- instruments and po- wetfare of its peo- instruments and po- the stress entiti recent years. Fina most preferred ve the parpose of im- momber of Single has continued to so information provi Otoritas Jass Kee	flott to explain the remotes or overreacti- scillers frequently suffer in relation is brown of the second second second second end of the second second second second second end second second second second second second fightening market developments, it endeds and realistication to average angle and end secon

2.1633b180 H82022a4EEEbi Sepuluh Nopember. Down22446 on November 21,2022 at 04:11:20 UTC from IEEE Xplore. Res

Copyright 2023 Turnitin. All rights reserved.